## **Connexions Careers Service Bolton**







"Doing our best to help you achieve your best"

## **Activity Survey 2023**

## **Mount St Josephs**



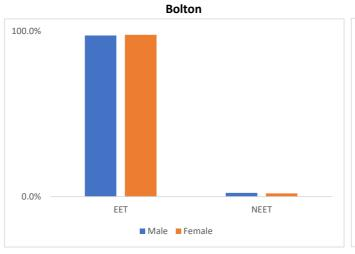
For further information please contact

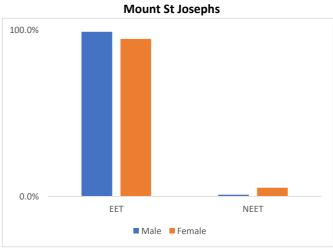
Bolton Council's Information Management unit: information.analysis@bolton.gov.uk

Destinations of Leavers Page 1

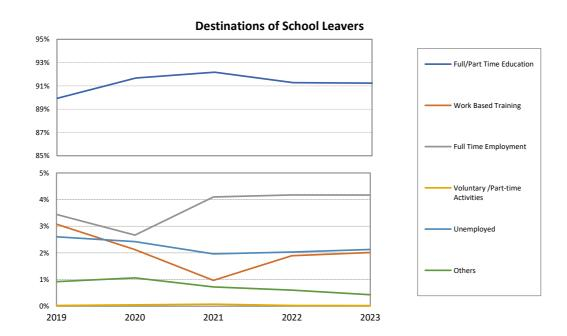
Destinations of Leavers		Bolton						Mount St Josephs					
		All Pupils		Males		Females		All Pupils		Males		Females	
		No	%	No	%	No	%	No	%	No	%	No	%
Full/Part Time Education		4027	91.2%	1978	88.1%	2049	94.5%	163	90.6%	91	88.3%	72	93.5%
Work Based Training		89	2.0%	64	2.9%	25	1.2%	1	0.6%	1	1.0%	0	0.0%
Full Time Employment		184	4.2%	140	6.2%	44	2.0%	11	6.1%	10	9.7%	1	1.3%
Voluntary and Part-time Activities		1	0.0%	1	0.0%	0	0.0%	0	0.0%	0	0.0%	0	0.0%
	EET Total	4301	97.4%	2183	97.2%	2118	97.6%	175	97.2%	102	99.0%	73	94.8%
Unemployed (available to labour market)		84	1.9%	50	2.2%	34	1.6%	3	1.7%	1	1.0%	2	2.6%
Unemployed (not available to labour market)		10	0.2%	1	0.0%	9	0.4%	2	1.1%	0	0.0%	2	2.6%
	NEET Total	94	2.1%	51	2.3%	43	2.0%	5	2.8%	1	1.0%	4	5.2%
Moved out of Contact		8	0.2%	4	0.2%	4	0.2%	0	0.0%	0	0.0%	0	0.0%
No Response		11	0.2%	7	0.3%	4	0.2%	0	0.0%	0	0.0%	0	0.0%
	Other Total	19	0.4%	11	0.5%	8	0.4%	0	0.0%	0	0.0%	0	0.0%
Survey Total		4414		2245		2169		180		103		77	

## Percentage of EET/NEET 2023





Destinations of School Leavers (5 year trend)	2019	2020	2021	2022	2023
Full/Part Time Education	89.9%	91.7%	92.2%	91.3%	91.2%
Work Based Training	3.1%	2.1%	1.0%	1.9%	2.0%
Full Time Employment	3.4%	2.7%	4.1%	4.2%	4.2%
Voluntary /Part-time Activities	0.0%	0.0%	0.1%	0.0%	0.0%
Unemployed	2.6%	2.4%	2.0%	2.0%	2.1%
Others	0.9%	1.1%	0.7%	0.6%	0.4%



Academic Level Breakdown Page 3

		Mount St Josephs										
For students in full time education	All Pu	pils	Male	es	Fema	les	All Pu	pils	Male	es	Fema	les
	No	%	No	%	No	%	No	%	No	%	No	%
GCE A or AS or A2 level	1799	44.7%	849	42.9%	950	46.4%	47	28.8%	25	27.5%	22	30.6%
T Levels	104	2.6%	48	2.4%	56	2.7%	2	1.2%	2	2.2%	0	0.0%
NVQ Level 3 or equivalent	1231	30.6%	560	28.3%	671	32.7%	61	37.4%	28	30.8%	33	45.8%
NVQ Level 2 or equivalent	320	7.9%	178	9.0%	142	6.9%	23	14.1%	12	13.2%	11	15.3%
NVQ Level 1 or equivalent	179	4.4%	102	5.2%	77	3.8%	14	8.6%	10	11.0%	4	5.6%
GCSE course(s)	34	0.8%	16	0.8%	18	0.9%	2	1.2%	2	2.2%	0	0.0%
Other courses followed in full time education	360	8.9%	225	11.4%	135	6.6%	14	8.6%	12	13.2%	2	2.8%
Total Students	4027		1978		2049		163		91		72	

Further Education Undertaken at	Page 4
Bolton Institutions	101
Bolton College	61
Bolton Sixth Form College	40
Greater Manchester Institutions	30
Bury College	10
Holy Cross College	5
Salford City College - Eccles Campus	8
Salford City College - Pendleton Campus	5
Salford City College - Worsley Campus	1
Wigan and Leigh College	1
Outside Greater Manchester	32
Runshaw College	32

	Full Time Education	163						
	School sixth-form	0						
	Sixth-form college	45						
	Further education	118						
	Higher Education							
	Other post-16 education	0						
	Special Post-16 Institution	0						
	Custodial Institution (Juvenile Offender)							
	Full Time Training	1						
MEETING THE DUTY	ESFA funded work-based learning 0							
TO PARTICIPATE	Other training (for example, non-ESFA funded private training organisations)	1						
	Traineeship	0						
	Supported Internship	0						
	Apprenticeship	3						
	Apprenticeship	3						
	Employment with Study	2						
	Full-time employment with study (regulated qualification)	2	2					
	Self Employed with Study (regulated qualification)	0						
	Work not for reward with study (regulated qualification)	0						
	Working towards participation	0						
WORKING TOWARDS	Re-engagement provision	0	0.0%					
	Start date agreed (RPA compliant)	0						
TEMP BREAK FROM LEARNING	Temporary break from learning	2						
	Teenage parents							
	Illness	1	1.1%					
	Pregnancy	0						
	Employment without Training	5						
	Employment without training	3						
	Employment with training (other)	2						
	Temporary Employment	0						
	Self Employed	0						
	Not Settled (active in the labour market)	4						
	Part-time Education	0						
	Part-time employment	1						
	Start date agreed (other)	0						
	Working not for reward	0						
NOT PARTICIPATING	Not ready for work or learning	1	5.0%					
	Seeking employment, education or training	2						
	Not Settled (not active in the labour market)	0						
	Not Available - young carer	0						
	Not Available - religious grounds	0						
	Unlikely to ever become economically active	0						
	Not Available - other reason	0						
	Current Activity not established	0						
	Current situation not known	0						
	Cannot be contacted – no current address	0						
	Refused to disclose activity	0						
	2023 Year 11 Cohort Total	180						