## **Connexions Careers Service Bolton**







"Doing our best to help you achieve your best"

## **Activity Survey 2022**

## **Mount St Josephs**

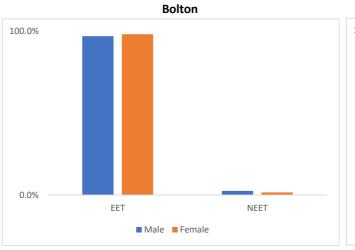


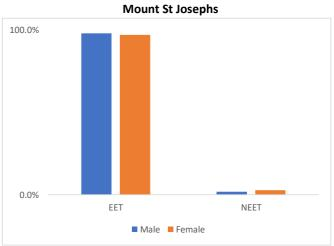
For further information please contact
Bolton Council's Information Management unit: information.analysis@bolton.gov.uk

Destinations of Leavers Page 1

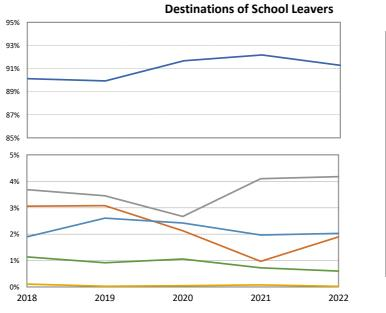
· ·		Bolton						Mount St Josephs					
Destinations of Leavers		All Pupils		Males		Females		All Pupils		Males		Females	
		No	%	No	%	No	%	No	%	No	%	No	%
Full/Part Time Education		3958	91.3%	2047	88.7%	1911	94.2%	157	87.7%	92	86.0%	65	90.3%
Work Based Training		82	1.9%	56	2.4%	26	1.3%	1	0.6%	1	0.9%	0	0.0%
Full Time Employment		181	4.2%	130	5.6%	51	2.5%	17	9.5%	12	11.2%	5	6.9%
Voluntary and Part-time Activities		1	0.0%	1	0.0%	0	0.0%	0	0.0%	0	0.0%	0	0.0%
	EET Total	4222	97.4%	2234	96.8%	1988	98.0%	175	97.8%	105	98.1%	70	97.2%
Unemployed (available to labour market)		70	1.6%	48	2.1%	22	1.1%	3	1.7%	2	1.9%	1	1.4%
Unemployed (not available to labour market)		18	0.4%	9	0.4%	9	0.4%	1	0.6%	0	0.0%	1	1.4%
	NEET Total	88	2.0%	57	2.5%	31	1.5%	4	2.2%	2	1.9%	2	2.8%
Moved out of Contact		19	0.4%	11	0.5%	8	0.4%	0	0.0%	0	0.0%	0	0.0%
No Response		7	0.2%	6	0.3%	1	0.0%	0	0.0%	0	0.0%	0	0.0%
	Other Total	26	0.6%	17	0.7%	9	0.4%	0	0%	0	0.0%	0	0.0%
Survey Total		4336		2308		2028		179		107		72	

## Percentage of EET/NEET 2022





Destinations of School Leavers (5 year trend)	2018	2019	2020	2021	2022
Full/Part Time Education	90.1%	89.9%	91.7%	92.2%	91.3%
Work Based Training	3.1%	3.1%	2.1%	1.0%	1.9%
Full Time Employment	3.7%	3.4%	2.7%	4.1%	4.2%
Voluntary /Part-time Activities	0.1%	0.0%	0.0%	0.1%	0.0%
Unemployed	1.9%	2.6%	2.4%	2.0%	2.0%
Others	1.1%	0.9%	1.1%	0.7%	0.6%





Academic Level Breakdown Page 3

			Bolto	on					Mount St J	Josephs		
For students in full time education	All Pu	pils	Male	es	Fema	les	All Pu	pils	Male	es	Fema	les
	No	%	No	%	No	%	No	%	No	%	No	%
GCE A or AS or A2 level	1910	48.3%	989	48.3%	921	48.2%	73	46.5%	50	54.3%	23	35.4%
NVQ Level 3 or equivalent	859	21.7%	417	20.4%	442	23.1%	38	24.2%	14	15.2%	24	36.9%
NVQ Level 2 or equivalent	425	10.7%	213	10.4%	212	11.1%	17	10.8%	11	12.0%	6	9.2%
NVQ Level 1 or equivalent	294	7.4%	186	9.1%	108	5.7%	16	10.2%	11	12.0%	5	7.7%
GCSE course(s)	27	0.7%	8	0.4%	19	1.0%	4	2.5%	2	2.2%	2	3.1%
Other courses followed in full time educ	443	11.2%	234	11.4%	209	10.9%	9	5.7%	4	4.3%	5	7.7%
Total Students	3958		2047		1911		157		92		65	

Further Education Undertaken at	Page	4
Bolton Institutions	68	<u> </u>
Bolton College	38	
Bolton Sixth Form College	28	}
Thornleigh Salesian College	1	i
Turton School	1	
Greater Manchester Institutions	36	_
Altrincham Grammar School for Boys	1	-
Bury College	10	)
Holy Cross College	2	
Loreto College	1	i
Salford City College - City Campus	3	
Salford City College - Eccles Campus	3	
Salford City College - FutureSkills	1	i
Salford City College - Pendleton Campus	10	)
Salford City College - Worsley Campus	3	
Wigan and Leigh College	2	
Outside Greater Manchester	53	_
Capital City College - London	1	
Macclesfield College	1	
Riverside College - Widnes	1	i
Runshaw College	50	)

Page

	Full Time Education	157							
	School sixth-form	137							
	Sixth-form college	30							
	Further education	123							
	Higher Education	0							
	Other post-16 education	0							
	Special Post-16 Institution	0							
	Custodial Institution (Juvenile Offender)	0							
	Full Time Training	1							
MEETING THE DUTY	ESFA funded work-based learning	0	95.5%						
TO PARTICIPATE	Other training (for example, non-ESFA funded private training organisations) 1								
	Traineeship	0							
	Supported Internship	0							
	Apprenticeship	12							
	Apprenticeship	12							
	Employment with Study	1							
	Full-time employment with study (regulated qualification)								
	Self Employed with Study (regulated qualification)	tion) 1 0							
	Work not for reward with study (regulated qualification)	0							
	Working towards participation	0	-						
MODRING TOWARDS	Re-engagement provision		0.0%						
WORKING TOWARDS	Start date agreed (RPA compliant)	0							
	Temporary break from learning	1							
TEMP BREAK FROM LEARNING									
	Illness	0	0.6%						
	Pregnancy	1							
	Employment without Training	4							
	Employment without training  Employment without training	3							
	Employment without training Employment with training (other)	1							
		0							
	Temporary Employment Self Employed	0							
	Not Settled (active in the labour market)	3							
	Part-time Education	0							
	Part-time employment	0							
	Start date agreed (other)	0							
	Working not for reward	0							
NOT DARTICIDATING	Not ready for work or learning	1	3.9%						
NOT PARTICIPATING	Seeking employment, education or training	2	3.370						
	Not Settled (not active in the labour market)	0							
	Not Available - young carer	0							
	Not Available - young carer  Not Available - religious grounds	0							
	Unlikely to ever become economically active	0							
	Not Available - other reason	0							
	Current Activity not established	0							
	Current situation not known	0							
	Cannot be contacted – no current address	0							
	Refused to disclose activity	0							
		-							
	2022 Year 11 Cohort Total	179							